Scarsdale Public Schools State of the District

• • •

December 13, 2018 Dr. Drew Patrick, Ass't Sup't for HR Scott Silberfein, President, BOE



Tonight's Presentation

A Scarsdale Education for Tomorrow 2.0

Supporting SET 2.0- Key Accomplishments, Looking Ahead

- **Guiding Practices**
- Who We Are
- Teaching and Learning
- Student Support
- District Operations

Ouestions & Answers



A Scarsdale Education for Tomorrow (SET 2.0)

"A Classical Education taught in the Progressive Tradition"

The Whole Child

Non Sibi

Love of Learning

Interdisciplinary Studies

Global Connections

Sustainability

Wellness



Proiect-based Personalized Active

STEAM

Making Design Thinking Computational Thinking

Collaboration



The Scarsdale Public Schools seek to sponsor each student's full development, enabling our youth to be effective and independent contributors in a democratic society and an interdependent world.

Supporting SET 2.0- Guiding Practices



Appropriate class sizes Rich, enriching offerings Co- and extra-curriculars Coherence and consistency

Teaching & Learning

Professional development (STI++) Curriculum enhancement and innovation (CFI++) Pedagogy improvement

Student & staff safety Sound fiscal stewardship Strategic capital planning & attention to Infrastructure Talent recruitment/retention Coherence & consistency

STUDENTS

District **Operations** Student Support

Special Education RTI, reading support Counseling Wellness Community Partnerships

COMMUNITY



Program Drivers



Elementary Schools

Class Size Maximums Special Education **Encore Programming**

High School

Course Offerings Special Education Co- and Extra-Curriculars

Middle School

House and Team Model Special Education **Encore Programming** Co- and Extra-Curriculars



Who We Are- Elementary Schools





Edgewood

- Fnrollment 395
- Administrators 2
- Teachers 35.7
- Support Staff 6

Heathcote

- Enrollment 382
- Administrators 2
- Teachers 31.4
- Support Staff 6.2





Fox Meadow

- Enrollment 456
- Administrators 2
- Teachers 38.4
- Support Staff 6.8

Quaker Ridge

- Enrollment 486
- Administrators 2
- Teachers 43.1
- Support Staff 7





Greenacres

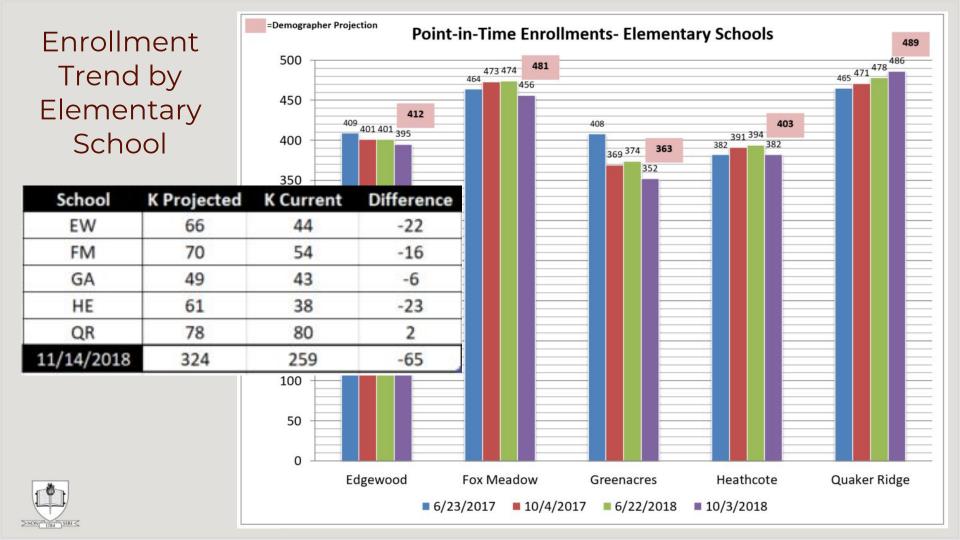
- Fnrollment 352
- Administrators 2
- Teachers 32.6
- Support Staff 6

Integrated Co-teaching (ICT) Program:

- 1 General Ed. + 1 Special Ed. Teacher
- Integrate students w/ disabilities
- Edgewood (Gr. 1), Fox Meadow (Gr. 3), Greenacres (Gr. 5), Quaker Ridge (Gr. K,2,4)



The Scarsdale Public Schools seek to sponsor each student's full development, enabling our youth to be effective and independent contributors in a democratic society and an interdependent world.



Who We Are- Secondary Schools





Scarsdale High School (Grades 9-12)

- Enrollment 1,529
- Administrators 4
- Teachers 151 [31% new since 2014-15]
- Support Staff 34.1
- 32+ extra-curricular activities, plus varsity, junior varsity, and intramural sports

Scarsdale Middle School (Grades 6-8)

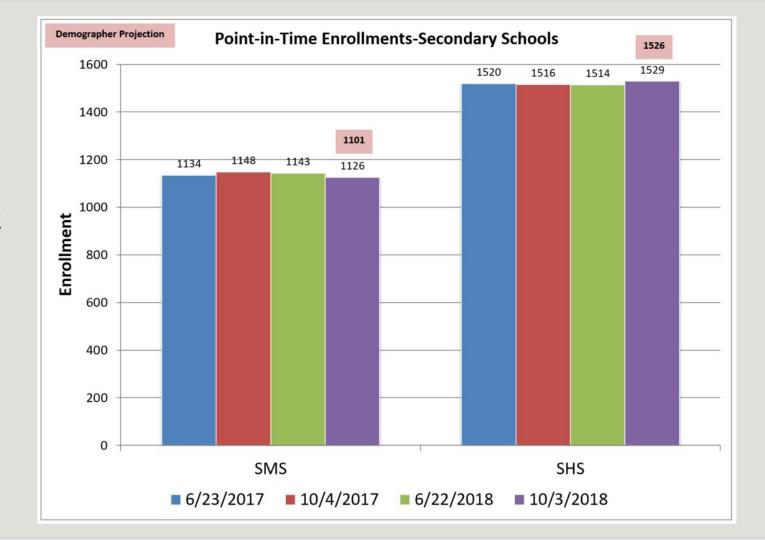
- Enrollment 1,126
- Administrators 3
- Teachers 104.5 [23% new since 2014-15]
- Support Staff 22.5
- 25+ extra-curricular activities, plus modified and intramural sports





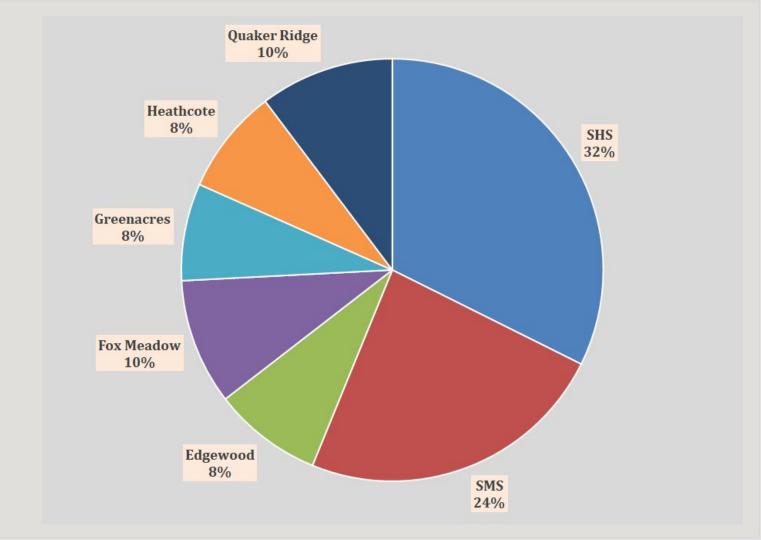
The Scarsdale Public Schools seek to sponsor each student's full development, enabling our youth to be effective and independent contributors in a democratic society and an interdependent world.

Enrollment
Trend by
Secondary
School





Enrollment Distribution by School





Who We Are- Central Administration





Scarsdale Public Schools (K-12)

- Total Enrollment 4,726
- Administrators 25
- Teachers 448.1 [26% new since 2014-15]
- Nurses 10.5
- Support Staff 146.11
- Part-Time Teacher Aides 241
- Part-Time Bus Drivers 62

District Office Leadership

- Dr. Thomas Hagerman, Superintendent
- Stuart Mattey, Ass't Sup't Business
- Edgar McIntosh, Ass't Sup't Curric., Inst., Assess.
- Dr. Drew Patrick, Ass't Sup't HR & Ldrshp Dev.
- Jerry Crisci, Director of Instructional Technology
- Rachel Moseley, Director of Information Technology
- Ray Pappalardi, Director of PE, Health & Athletics
- Eric Rauschenbach, Director of Sp. Ed. & Stdnt. Svcs.

Operational Support:

- Superintendent's Office
- **Business Office**
 - Food Service
 - Transportation
- **Data Services**
- **Technical Services**
- Plant and Facilities

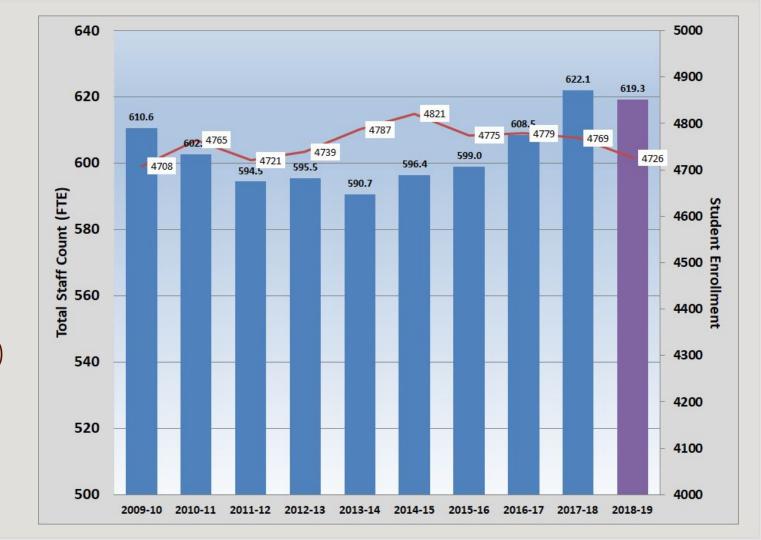


10-Year
Staffing and
Enrollment
Trend
(Certified Staff)





10-Year
Staffing and
Enrollment
Trend
(Certified &
Classified Staff)





10-Year Students Per Staff Trend (Certified Staff)





Supporting SET 2.0- Guiding Practices



Appropriate class sizes Rich, enriching offerings Co- and extra-curriculars Coherence and consistency

Teaching & Learning

Professional development (STI++) Curriculum enhancement and innovation (CFI++) Pedagogy improvement





Key Accomplishments:

- College admissions
- Achievement

Seniors Accepted to Barron's "Most Selective Colleges"

Year	Percentage
2018	63%
2017	59%
2016	63%
2015	64%
2014	68%





Scarsdale High School students' continue to achieve:

2018 Mean Combined SAT Scores of Comparable Districts

	Scarsdale	Edgemont	Bronxville	Chappaqua	Great Neck South	Blind Brook (Rye Brook)	
ERW	668	664	669	661	634	653	604
Math	689	693	676	676	678	651	627
Total	1357	1357	1345	1337	1312	1304	1231





Scarsdale High School students' continue to achieve:

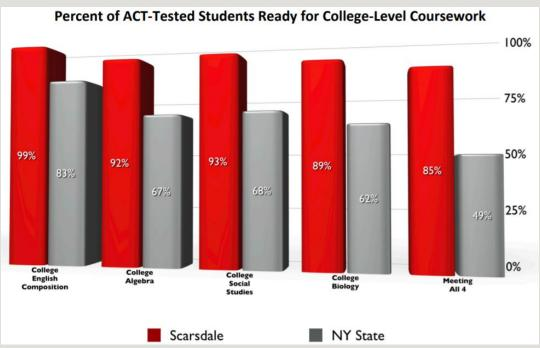
National Merit Scholars

Year	Number of Students named National Merit	Percent of Students named	Number of Students named National Merit		
	Semifinalists	National Merit Semifinalists	Finalists	National Merit Finalists	
2018	20	5%			
2017	13	3%	9	2%	
2016	26	7%	20	5%	
2015	16	4%	13	3%	
2014	23	6%	20	5%	





Scarsdale High School students' continue to achieve:







Key Accomplishments:

- College admissions
- Achievement
- SET 2.0 priorities
 - Teachers College RWP
 - Metamorphosis Math
 - Integrated Units
 - Engineering/Design Thinking
 - Wellness

SET 2.0 Experiences








Key Accomplishments:

- College admissions
- Achievement
- SET 2.0 priorities
- Student opportunities
 - Global experiences
 - Pursuit of passion
 - Non Sibi through clubs, activities special events

Traditional & New Opportunities







GLOBAL LEARNING ALLIANCE 2018

Project on Wellness and Human Well-being

Stage 1. Getting to know you

Stage 2. Preliminary understanding

Stage 3. More conversations and research

Stage 4. Brainstorming

Stage 5. Findings

PROJECT PARTNERS

Helsinki, Finland

School: Helsingn Normaalilyseo **University:** University of Helsinki

Singapore

School: Hwa Chong Institution

University: National Institute of Education Nanyang Technological University

New York, U.S.A.

School: Scarsdale High School

University: Teachers College, Columbia University







The Scarsdale Public Schools seek to sponsor each student's full development, enabling our youth to be effective and independent contributors in a democratic society and an interdependent world.



Key Accomplishments:

- Professional Development
 - ST@C- innovative design
 - New teacher induction program
 - Research for Better Teaching-Skillful Teacher
 - Executive Functioningadministrative study group, teacher study group

Looking Ahead:

Next Generation Science Standards



Program Review in Elementary

Math

World Languages

Global Connections

Design/Entrepreneurship



Scarsdale Fellowship for Social Entrepreneurs Creating a Better World Through Innovation SIBI <

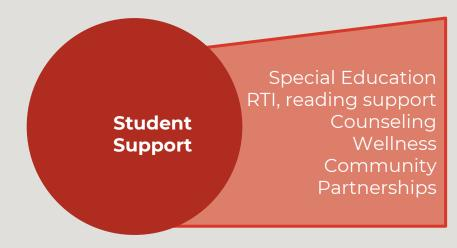
"Students...develop innovative ways to tackle environmental and societal issues through social entrepreneurship."





Supporting SET 2.0- Guiding Practices







Student Support



Key Accomplishments:

- Reading Support Program
- Integrated Co-Teaching
 - Enrollment growth
 - Less reliance on outside programs
- **Emotional Support Program**
- RTI development
 - Response to Intervention
 - Continuum of supports
- **Partnerships**

Community Partnerships Supporting Students









Student Support



Key Accomplishments:

- Reading Support Program
- Integrated Co-Teaching
 - Enrollment growth
 - Less reliance on outside programs
- **Emotional Support Program**
- RTI development
 - Response to Intervention
 - Continuum of supports
- **Partnerships**

Looking Ahead:

CORF at the Middle School



"...seeks to support the wellness of the whole student by creating a small group environment that nurtures social, emotional, and academic development."

- Continuum of Services
 - Mental health
 - Wellness
- Pre-referral Service (HS)



Supporting SET 2.0- Guiding Practices



Student & staff safety Sound fiscal stewardship Strategic capital planning & District attention to Infrastructure **Operations** Talent recruitment/retention Coherence & consistency





Key Accomplishments:

2014 Bond completion

New Learning Spaces

Fitness Center Learning Commons iLab **Design Lab** Courtyard **Heathcote MPR Edgewood Library**








Key Accomplishments:

- 2014 Bond completion
- Long-term facilities plan
 - 2018 Bond implementation
 - Butler Field & Track Project

2018 Bond Projects









Key Accomplishments:

- 2014 Bond completion
- Long-term facilities plan
 - 2018 Bond implementatio
 - Butler Field Project
- Multi-year financial plan
 - Insight into current & future fiscal context

Model Five Overview - not a proposed budget

Categories	2018-19 Budget	2018-19 Estimated	2019-20 Projected	2020-21 Projected	2021-22 Projected	2022-23 Projected
Total Enrollment	4,773	4,769	4,769	4,757	4,758	4,758
Elementary Sections	106	103	103	106	105	105
Total Revenues (Other than Real Property Taxes and Including Surplus)	\$ 12,486,765	\$ 12,922,000	\$ 12,444,384	\$ 11,845,788	\$ 12,446,536	\$ 12,587,743
Total Expenses						
Total Salaries	\$ 87,345,293	\$ 86,792,331	\$ 88,948,753	\$ 91,291,149	\$ 93,264,823	\$ 95,489,109
Total Employee Benefits (Other than Health Insurance)	\$ 19,178,770	\$ 19,178,770	\$ 18,865,254	\$ 19,303,089	\$ 19,811,242	\$ 20,301,656
Total Health Insurance	\$ 17,672,700	\$ 17,672,700	\$ 17,672,700	\$ 18,644,699	\$ 19,670,157	\$ 20,752,016
Total Debt Service	\$ 10,022,066	\$ 10,022,066	\$ 10,016,087	\$ 10,142,123	\$ 10,411,777	\$ 10,409,802
Total Capital Expenditures including vehicles	\$ 3,204,508	\$ 3,204,508	\$ 2,786,600	\$ 2,856,500	\$ 2,794,600	\$ 2,834,000
Total Contractual and Other	\$ 19,376,069	\$ 19,376,069	\$ 20,002,564	\$ 20,652,416	\$ 21,276,659	\$ 21,975,113
Total Other Misc.	\$ -	\$ (507,726)	\$ (507,726)	\$ (507,726)	\$ (507,726)	\$ (507,726)
Tax Certioraris	\$ 1,050,000	\$ 1,050,000	\$ 975,000	\$ 825,000	\$ 675,000	\$ 525,000
Grand Total Expenses (funded thru Operations)	\$ 157,849,406	\$ 156,788,718	\$ 158,759,232	\$ 163,207,250	\$ 167,396,532	\$ 171,778,970
Total Expense Inc./Dec.	n/a	-0.67%	1.26%	2.79%	2.56%	2.61%
Total Tax Levy	\$ 145,362,642	\$ 145,362,642	\$147,722,574	\$151,869,187	\$155,457,723	\$159,698,952
Total Tax Levy Inc./Dec.		0.00%	1.62%	2.81%	2.36%	2.72%
Tax Cap Levy Limit	\$ 145,942,595	n/a	\$ 149,677,488	\$ 151,172,160	\$ 155,141,930	\$ 159,000,469
(Over)/Under Limit	\$ 579,953	n/a	\$ 1,954,914	\$ (697,027)	\$ (315,793)	\$ (698,483)
Ending Total Fund Balance	\$ 19,628,264	\$ 18,825,460	\$18,165,033	\$17,504,606	\$16,844,179	\$16,183,752
Ending Undesignated Fund Balance %	3.50%	3.63%	3.09%	2.56%	2.06%	1.58%



The Scarsdale Public Schools seek to sponsor each student's full development, enabling our youth to be effective and independent contributors in a democratic society and an interdependent world.



Key Accomplishments:

- 2014 Bond completion
- Long-term facilities plan
 - 2018 Bond implementation
 - Butler Field Project
- Multi-year financial plan
- Safety & security (ongoing)
- Food service expansion

Looking Ahead:

- 2018-19 BOF Goals
- Bond project work
- Wellness, Social-Emotional
- Cooling of spaces
- Collective Bargaining
 - Attorney change/process
- Sustainability
- Athletic fields



Questions & Answers

A Scarsdale Education for Tomorrow 2.0

Supporting SET 2.0- Accomplishment, Looking Ahead

- **Guiding Practices**
- Who We Are
- Teaching and Learning
- Student Support
- District Operations

Questions & Answers

